

# MARLEIGH

Newmarket Road, Cambridge

The Franklin Building The Kestrel Building





# Introducing The Franklin Building and The Kestrel Building



A collection of 1 and 2 bedroom apartments and 2 bedroom duplexes are available across The Franklin and The Kestrel Buildings. With Gregory Park to the north and Jubilee Square to the east, these homes are conveniently located for Marleigh's many amenities.

Leafy walkways and streets weave around the homes, while beautiful landscaped gardens and green spaces are the perfect place for residents to relax, meet and for children to play. With water flowing through the central gardens, it is a tranquil retreat to unwind in.

# Visionary architecture and design



The abundance of green open space creates a natural playground and there's plenty of opportunity to pause and take a breath.

12

and and

9

6

13

# Life with everything on your doorstep

With inspiring new homes and numerous facilities, there's so much planned for Marleigh. It's all building towards making it a place that is welcoming, enables people to thrive and inspires a healthier way of life in natural surroundings.

1	Jubilee Square
2	The Hangar
3	Marleigh Primary Academy
4	The Avenue – Now All Sold
5	Gregory Park
6	Woodside – Now All Sold
7	Greenways
8	Jubilee Central
9	Kingsley View
10	Kingsley Woods
11	Allotments
12	The Plains – Sports Pitches
13	Beaumont Gardens
14	The Cleveland Building & The Olympus Building
15	The Franklin Building & The Kestrel Building
16	Phase 3 (subject to planning)
17	Marleigh Sales Suite
18	M&S Food and BP Petrol Station
19	Newmarket Road Park & Ride
20	Cambridge Ice Arena

21 Cambridge City Airport (to be relocated)

The information contained within this document does not constitute part of any offer, contract or warranty. Whilst the plans have been prepared with all due care for the convenience of the intending purchaser, the information contained herein is a preliminary guide only. Areas such as road, drives, paths and patios plus trees and landscaping are indicative only and may vary.







# Site Plan



Private Sale Shared Ownership homes with L&Q Rental homes with L&Q

The information contained within this document does not constitute part of any offer, contract or warranty. Whilst the plans have been prepared with all due care for the convenience of the intending purchaser, the information contained herein is a preliminary guide only. Areas such as road, drives, paths and patios plus trees and landscaping are indicative only and may vary. The site plan is therefore indicative.



# Specification

## Kitchen

- Matt finish handleless kitchen units with soft close to doors and drawers
- Worktop with matching upstand and splashback behind hob
- Induction hob
- Integrated single oven
- Integrated microwave
- Integrated dishwasher
- Integrated fridge/freezer
- Integrated cooker hood or ceiling hood to duplex apartments
- Stainless steel undermounted sink with contemporary brushed steel mixer tap
- LED feature lighting to wall units
- Washer/dryer (freestanding in hallway cupboard)

Kitchen designs and layouts vary; please speak to our Sales Executives for further information

## En-suite

- Low profile shower tray with glass shower door
- Framed feature mirror with shelf to match vanity tops (where layout allows)
- Large format wall and floor tiles
- Heated chrome towel rail

### Bathroom

- Bath with shower over and glass screen
- Feature framed mirror with shelf (where layout allows)
- Bath panel to match vanity tops
- Large format wall and floor tiles
- Heated chrome towel rail

### **Decorative Finishes**

- Painted front entrance door with multi-point locking system
- High efficiency double glazed aluminium timber composite windows
- Timber internal staircase with carpeted treads and risers to duplex apartments
- White painted flush internal doors with contemporary dual finish ironmongery
- Built in mirrored wardrobe with sliding doors to principal bedroom
- Square cut skirting and architrave
- Walls painted in white emulsion
- Smooth ceilings in white emulsion

# Floor Finishes

- Amtico flooring to entrance hall and kitchen/dining/ living room
- Carpet to bedrooms, plus stairs, upper floor hall and study where applicable to duplexes
- Large format tiles to bathroom and en-suite

# Heating and Water

- Underfloor heating throughout each apartment
- Heated chrome towel rails to bathroom and en-suite
- Heating via communal air source heat pump

# Electrical

- Downlights to entrance hall, kitchen/dining/living room, bathroom and en-suite
- Pendant fittings to all bedrooms plus upper floor hall and study where applicable to duplexes
- LED feature lighting to wall units in kitchen
- Shaver sockets to bathroom and en-suite
- TV and data points to selected locations
- Fibre connection to all properties for customer's choice of broadband provider
- Pre-wired for customer's own Sky Q connection
- Video entry system to every apartment, linked to main entrance door, where accessed off communal area
- External lighting to balcony/terrace
- Hard-wired smoke and heat detectors
- Sprinkler system to all apartments
- Spur for customer's own installation of security alarm panel

# External Finishes

• Porcelain tiles to private balcony/terraces

## **Communal Areas**

- Fob controlled access system to entrance lobby
- Lift access to all floors
- Cycle and bin storage space
- Letterboxes provided for all apartments

# Parking

- Parking available in the undercroft car park. Please speak with Sales Team for more information.
- Provision for future electric car charging points to all spaces

## Construction

- Traditionally constructed brick and block outer cavity filled with insulation
- Concrete floors
- Exterior treatments are a variety of facing bricks and red or grey roof tiles where applicable
- Aluminium rain-water goods

### General

- 10 year NHBC warranty
- 250 year lease
- A service charge will be payable for the maintenance of the shared facilities and communal areas

An Estate Management Company has been set up at Marleigh and will be responsible for the management and maintenance of the external communal areas on the estate, including the green open spaces, play areas, unadopted estate roads and footpaths.

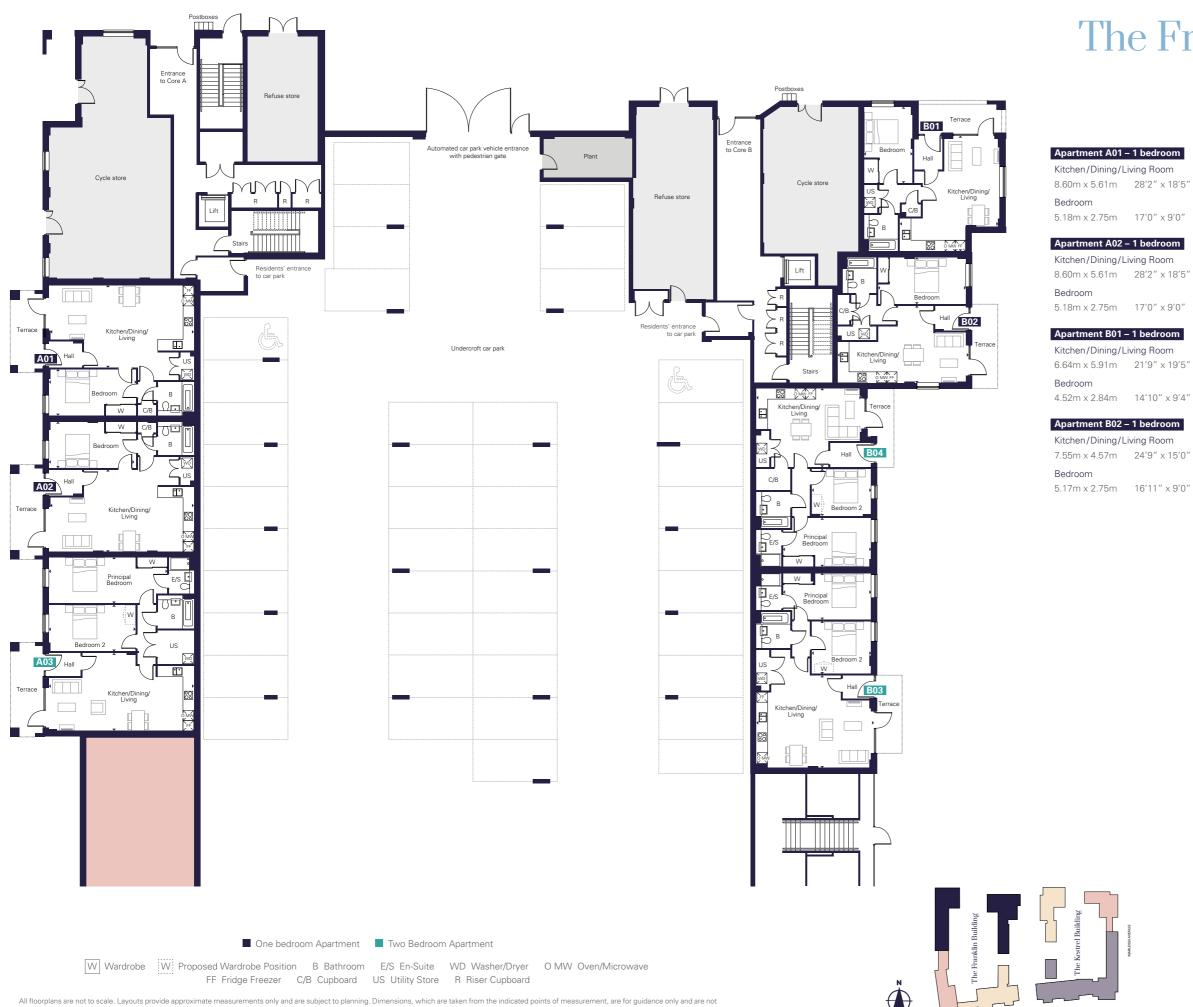
The Land Trust have been appointed on behalf of the Estate Management Company to deliver the estate management service and all homeowners at Marleigh will be required to contribute an equal share towards the cost of the management and maintenance of the estate, which will be collected by The Land Trust in the form of an annual estate charge.

A Block Management Company has been created for The Franklin Building and The Kestrel Building and will be responsible for the management and maintenance of the internal and external communal areas of the block. All homeowners will automatically be made members of the Management Company when they purchase their property.

A managing agent has been appointed on behalf on the Block Management Company and will take on the day-to-day management and maintenance responsibilities.

All homeowners in The Franklin Building and The Kestrel Building will be required to pay a contribution towards the management and maintenance of the block, which will be collected by the managing agents in the form of an annual service charge.

We are unable to accommodate any individual changes, additions or amendments to the specification, layout or plans to any individual home. Please note that it may not be possible to obtain the products as referred to in the specification; in such cases a similar alternative will be provided. Hill reserve the right to make these changes as required.



All floorplans are not to scale. Layouts provide approximate measurements only and are subject to planning. Dimensions, which are taken from the indicated points of measurement, are for guidance only and are not intended to be used for window treatments or items of furniture. Bathroom and kitchen layouts are indicative only and are subject to change. Wardrobe size and position may vary. The information contained within this document does not constitute part of any offer, contract or warranty. Whilst the plans have been prepared with all due care for the convenience of the intending purchaser, the information contained herein is a preliminary guide only.

# The Franklin Building **Ground Floor**

#### Apartment A03 – 2 bedroom

Kitchen/Dining/Living Room 8.60m x 4.61m 28'2" x 15'1" Principal Bedroom

7.03m x 2.75m 23'1" x 9'0"

Bedroom 2 5.13m x 2.75m 16'10" x 9'0"

#### Apartment B03 – 2 bedroom

Kitchen/Dining/Living Room 6.77m x 6.47m 22'2" x 21'3"

Principal Bedroom

5.19m x 2.75m 17'0" x 9'0" Bedroom 2

3.51m x 3.13m 11'6" x 10'3"

#### Apartment B04 – 2 bedroom

Kitchen/Dining/Living Room 6.23m x 4.67m 20'5" x 15'4"

### Principal Bedroom

5.19m x 2.91m 17'0" x 9'6" Bedroom 2 3.51m x 2.81m 11'6" x 9'3"



One bedroom Apartment Two Bedroom Apartment

W Wardrobe W Proposed Wardrobe Position B Bathroom E/S En-Suite WD Washer/Dryer O MW Oven/Microwave FF Fridge Freezer C/B Cupboard US Utility Store R Riser Cupboard

All floorplans are not to scale. Layouts provide approximate measurements only and are subject to planning. Dimensions, which are taken from the indicated points of measurement, are for guidance only and are not intended to be used for window treatments or items of furniture. Bathroom and kitchen layouts are indicative only and are subject to change. Wardrobe size and position may vary. The information contained within this document does not constitute part of any offer, contract or warranty. Whilst the plans have been prepared with all due care for the convenience of the intending purchaser, the information contained herein is a preliminary guide only.

# The Franklin Building First Floor

n	ı	
ı		

Apartment A05 – 2 bedroom
Apartment A05 – 2 beuroom

Kitchen/Dining/Living Room 7.09m x 3.21m 23'3" x 10'6" Principal Bedroom

4.84m x 2.75m 15'10" x 9'0" Bedroom 2

3.69m x 2.48m 12'1" x 8'2"

Apartment A06 – 2 bedroom

Kitchen/Dining/Living Room 7.09m x 3.76m 23'3" x 12'4"

Principal Bedroom 4.84m x 2.86m 15'10" x 9'4" Bedroom 2

3.71m x 3.12m 12'2" x 10'3"

Apartment A07 – 2 bedroom

Kitchen/Dining/Living Room 5.84m x 4.99m 19'2" x 16'4" Principal Bedroom 4.86m x 2.75m 15'11" x 9'0"

Bedroom 2 3.73m x 2.96m 12'3" x 9'8"

#### Apartment A08 – 2 bedroom

Kitchen/Dining/Living Room 7.09m x 3.76m 23'3" x 12'4"

Principal Bedroom 4.84m x 2.86m 15'10" x 9'4" Bedroom 2 3.71m x 3.12m 12'2" x 10'3"

#### Apartment A09 – 2 bedroom

Kitchen/Dining/Living Room 7.09m x 3.76m 23'3" x 12'4"

Principal Bedroom 4.84m x 2.86m 15'10" x 9'4" Bedroom 2

3.71m x 3.12m 12'2" x 10'3"

### Apartment A10 – 2 bedroom

Kitchen/Dining/Living Room 7.09m x 3.21m 23'3" x 10'6"

Principal Bedroom 4.84m x 2.76m 15'10" x 9'1" Bedroom 2

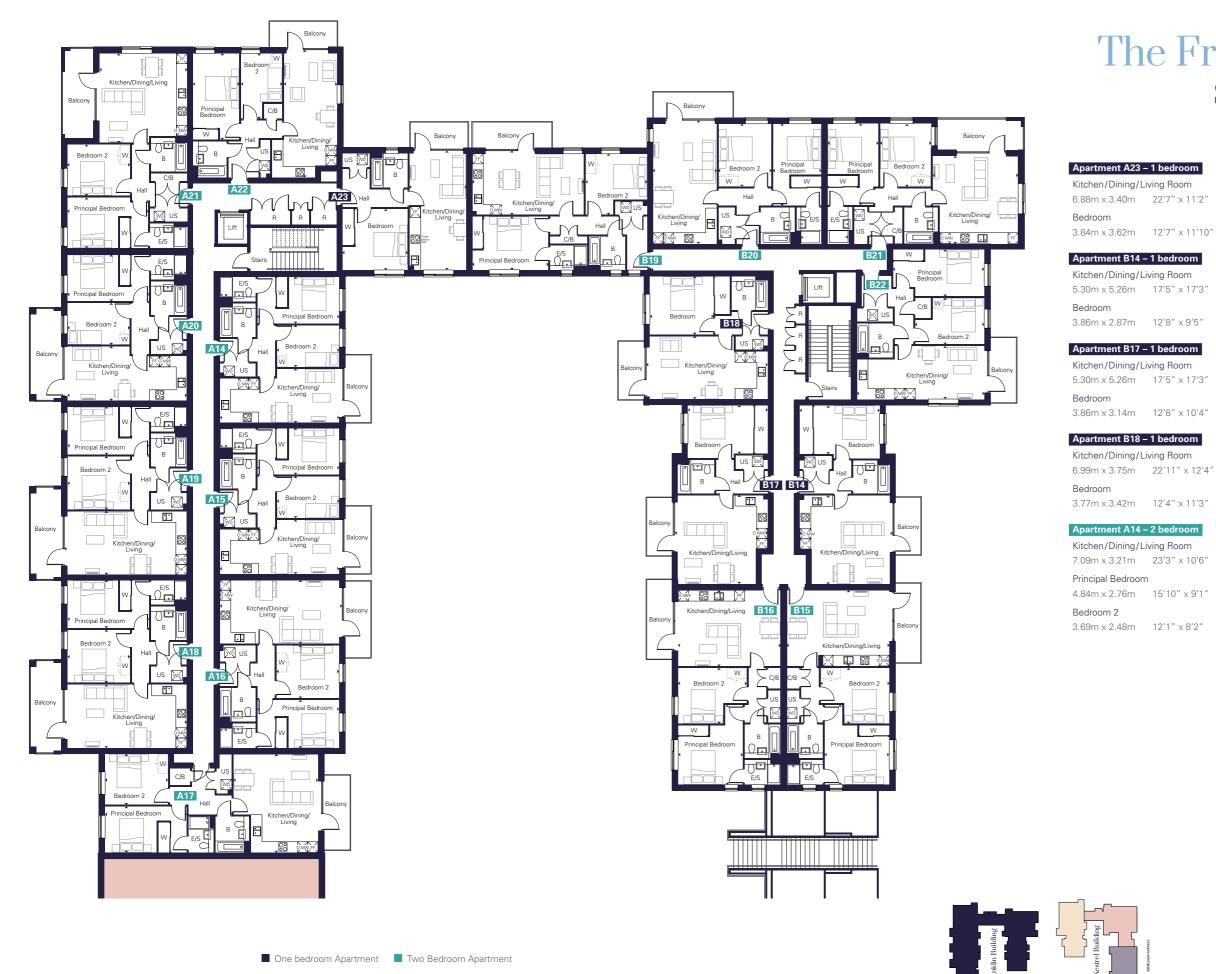
3.69m x 2.48m 12'1" x 8'2"

#### Apartment A11 – 2 bedroom

Kitchen/Dining/Living Room 5.30m x 5.18m 17'5" x 17'0" Principal Bedroom 4.81m x 2.99m 15'9" x 9'10" Bedroom 2 3.71m x 3.03m 12'2" x 9'11" 4.09m x 2.75m 13'5" x 9'0"

Apartment A12 –	2 bedroom
Kitchen/Dining/Liv	-
	24'2" x 12'7"
Principal Bedroom	4010// 010//
3.88m x 2.43m	12'9" x 8'0"
Bedroom 2	4.010// 010//
5.12m x 2.75m	16'9" x 9'0"
Apartment B06 –	2 bedroom
Kitchen/Dining/Liv	ring Room
6.08m x 4.50m	19'11" x 14'9"
Principal Bedroom	
4.72m x 3.83m	15'6" x 12'7"
Bedroom 2	
4.07m x 3.27m	13'4" x 10'9"
Apartment B07 –	2 bedroom
Kitchen/Dining/Liv	ring Room
6.08m x 4.50m	19'11" x 14'9"
Principal Bedroom	
4.72m x 3.83m	15'6" x 12'7"
Bedroom 2	
4.07m x 3.27m	13'4" x 10'9"
Apartment B10 –	2 bedroom
Kitchen/Dining/Liv	ring Room
6.74m x 3.62m	22'1" x 11'10"
Principal Bedroom	
4.89m x 3.16m	16'0" x 10'4"
Bedroom 2	
3.62m x 3.52m	11'10" x 11'6"
Apartment B11 –	2 bedroom
Kitchen/Dining/Liv	ring Room
7.11m x 3.76m	23'4" x 12'4"
Principal Bedroom	
4.86m x 2.86m	15′11″ x 9′4″
Bedroom 2	
3.72m x 3.15m	12'2" x 10'4"
Apartment B12 –	2 bedroom
Kitchen/Dining/Liv	ring Room
5.19m x 5.06m	17'0" x 16'7"
Principal Bedroom	
4.81m x 2.99m	15'9" x 9'10"
Bedroom 2	
3.71m x 3.01m	12'2" × 9'10"
Apartment B13 –	2 bedroom
Kitchen/Dining/Liv	ring Room
7.55m x 3.16m	24'9" x 10'4"
Principal Bedroom	
5.42m x 2.75m	17'9" × 9'0"
Bedroom 2	

Bedroom 2



W Wardrobe W Proposed Wardrobe Position B Bathroom E/S En-Suite WD Washer/Dryer O MW Oven/Microwave FF Fridge Freezer C/B Cupboard US Utility Store R Riser Cupboard

All floorplans are not to scale. Layouts provide approximate measurements only and are subject to planning. Dimensions, which are taken from the indicated points of measurement, are for guidance only and are not intended to be used for window treatments or items of furniture. Bathroom and kitchen layouts are indicative only and are subject to change. Wardrobe size and position may vary. The information contained within this document does not constitute part of any offer, contract or warranty. Whilst the plans have been prepared with all due care for the convenience of the intending purchaser, the information contained herein is a preliminary guide only.

# The Franklin Building Second Floor

m

Apartment A15	– 2 bedroom
Kitchen/Dining/L	iving Room
7.09m x 3.21m	23'3" x 10'6"

Principal Bedroom 4.84m x 2.76m 15'10" x 9'1"

Bedroom 2 3.69m x 2.48m 12'1" x 8'2"

Apartment A16 – 2 bedroom

Kitchen/Dining/Living Room 7.09m x 3.76m 23'3" x 12'4" Principal Bedroom

4.84m x 2.86m 15'10" x 9'4" Bedroom 2

3.71m x 3.12m 12'2" x 10'3"

Apartment A17 – 2 bedroom

Kitchen/Dining/Living Room 5.84m x 4.99m 19'2" x 16'4" Principal Bedroom 4.86m x 2.75m 15'11" x 9'0"

Bedroom 2 3.73m x 2.96m 12'3" x 9'8"

#### Apartment A18 – 2 bedroom

Kitchen/Dining/Living Room 7.09m x 3.76m 23'3" x 12'4"

Principal Bedroom 4.84m x 2.86m 15'10" x 9'4" Bedroom 2 3.71m x 3.12m 12'2" x 10'3"

Apartment A19 – 2 bedroom

Kitchen/Dining/Living Room 7.09m x 3.76m 23'3" x 12'4"

Principal Bedroom 4.84m x 2.86m 15'10" x 9'4" Bedroom 2

3.71m x 3.12m 12'2" x 10'3"

### Apartment A20 – 2 bedroom

Kitchen/Dining/Living Room 7.09m x 3.21m 23'3" x 10'6" Principal Bedroom

4.84m x 2.76m 15'10" x 9'1" Bedroom 2 3.69m x 2.48m 12'1" x 8'2"

#### Apartment A21 – 2 bedroom

Kitchen/Dining/Living Room 5.30m x 5.18m 17'5" x 17'0" Principal Bedroom 4.81m x 2.99m 15'9" x 9'10" Bedroom 2 3.71m x 3.02m 12'2" x 9'11" 4.09m x 2.75m 13'5" x 9'0"

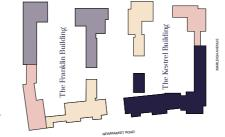
Amoutine and A22	
Apartment A22 –	
Kitchen/Dining/Liv	•
7.37m x 3.85m	24'2" x 12'7"
Principal Bedroom	
5.12m x 2.75m	16'9" × 9'0"
Bedroom 2	
3.88m x 2.43m	12'9" x 8'0"
Apartment B15 –	2 bedroom
Kitchen/Dining/Liv	ving Room
6.08m x 4.50m	19'11" x 14'9"
Principal Bedroom	
4.72m x 3.83m	15'6" x 12'7"
Bedroom 2	
	13'4" x 10'9"
4.07111 X 3.27111	134 X 109
Apartment B16 –	2 bedroom
Kitchen/Dining/Liv	ving Room
6.08m x 4.50m	19'11" x 14'9"
Dringing Dedregens	
Principal Bedroom 3.83m x 3.52m	10/7// 11/0//
3.83m x 3.52m	12'7" x 11'6"
Bedroom 2	
4.07m x 3.27m	13'4" x 10'9"
A ( ) D10	
Apartment B19 –	
Kitchen/Dining/Liv	-
6.61m x 3.62m	21'8" x 11'10"
Principal Bedroom	
4.52m x 3.16m	$14^\prime 10^{\prime\prime} \times 10^\prime 4^{\prime\prime}$
Bedroom 2	
3.65m x 3.62m	12'0" x 11'10"
Apartment B20 –	
Kitchen/Dining/Liv	ving Room
7.11m x 3.76m	23'4" x 12'4"
Principal Bedroom	
4.86m x 2.86m	15′11″ x 9′4″
Bedroom 2	
3.72m x 3.15m	12'2" × 10'4"
5.72111 × 5.15111	122 × 104
Apartment B21 –	2 bedroom
Kitchen/Dining/Liv	
5.19m x 5.06m	17'0" x 16'7"
Principal Bedroom	
1	15/0// 0/10//
4.81m x 2.99m	15'9" x 9'10"
Bedroom 2	
3.71m x 3.01m	12'2" × 9'10"
Apartment P22	2 hadroom
Apartment B22 –	
Kitchen/Dining/Liv	-
7.55m x 3.16m	24'9" x 10'4"
Principal Bedroom	
5.42m x 2.75m	
	17'9" × 9'0"
Bedroom 2	17'9" × 9'0"





All floorplans are not to scale. Layouts provide approximate measurements only and are subject to planning. Dimensions, which are taken from the indicated points of measurement, are for guidance only and are not intended to be used for window treatments or items of furniture. Bathroom and kitchen layouts are indicative only and are subject to change. Wardrobe size and position may vary. The information contained within this document does not constitute part of any offer, contract or warranty. Whilst the plans have been prepared with all due care for the convenience of the intending purchaser, the information contained herein is a preliminary guide only.

Apartment D07 – 1 bedroom Kitchen/Dining/Living Room 7.10m x 4.98m 23'3" x 16'4" Bedroom



# The Kestrel Building **Ground Floor**

### 5.53m x 3.57m 18'2" x 18'2"

### Apartment C01 – 2 bedroom

Kitchen/Dining/Living Room 6.18m x 5.04m 20'3" x 16'6" Principal Bedroom 5.84m x 3.30m 19'2" x 10'10" Bedroom 2

4.21m x 2.67m 13'10" x 8'9"

### Apartment C02 – 2 bedroom

Kitchen/Dining/Living Room 7.11m x 5.81m 23'4" x 19'1" Principal Bedroom

5.02m x 2.77m 16'5" x 9'1"

Bedroom 2 3.85m x 2.42m 12'7" x 7'11"

#### Apartment C03 – 2 bedroom

Kitchen/Dining/Living Room 6.76m x 5.33m 22'2" x 17'6"

Principal Bedroom 6.76m x 2.82m 22'2" x 9'3"

Bedroom 2 3.70m x 3.30m 12'1" x 10'10"

#### Apartment D06 – 2 bedroom

Kitchen/Dining/Living Room 6.73m x 5.18m 22'1" x 17'0"

Principal Bedroom

4.84m x 2.75m 15'10" x 9'0"

Bedroom 2 3.95m x 3.65m 12'11" x 12'0" Duplex D01 – 2 bedroom (lower) See page 24 for details

Duplex D02 – 2 bedroom (lower) See page 25 for details

Duplex D03 – 2 bedroom (lower) See page 24 for details

Duplex D04 – 2 bedroom (lower) See page 25 for details

Duplex D05 – 2 bedroom (le See page 24 for details



W Wardrobe W Proposed Wardrobe Position B Bathroom E/S En-Suite WD Washer/Dryer O MW Oven/Microwave FF Fridge Freezer C/B Cupboard US Utility Store R Riser Cupboard

One bedroom Apartment
Two Bedroom Apartment
Two Bedroom Duplex

All floorplans are not to scale. Layouts provide approximate measurements only and are subject to planning. Dimensions, which are taken from the indicated points of measurement, are for guidance only and are not intended to be used for window treatments or items of furniture. Bathroom and kitchen layouts are indicative only and are subject to change. Wardrobe size and position may vary. The information contained within this document does not constitute part of any offer, contract or warranty. Whilst the plans have been prepared with all due care for the convenience of the intending purchaser, the information contained herein is a preliminary guide only.

# The Kestrel Building First Floor

Apartment C05 – 1 bedroom
Kitchen/Dining/Living Room

6.18m x 3.76m 20'3" x 12'4"

Bedroom

Bedroom

4.76m x 3.30m 15'7" x 10'10"

Apartment C06 – 1 bedroom Kitchen/Dining/Living Room 6.18m x 3.76m 20'3" x 12'4"

4.76m x 3.30m 15'7" x 10'10"

Bedroom 2 3.76m x 2.97m 12'4" x 9'9" Apartment C07 – 2 bedroom Kitchen/Dining/Living Room 5.96m x 5.81m 19'6" x 19'1" Principal Bedroom

Apartment C04 – 2 bedroom

Kitchen/Dining/Living Room

Principal Bedroom

5.96m x 5.81m 19'6" x 19'1"

4.16m x 3.35m 13'8" x 11'0"

4.15m x 3.35m 13'7" x 11'0" Bedroom 2

3.30m x 2.97m 10'10" x 9'10"

#### Apartment C08 – 2 bedroom

Kitchen/Dining/Living Room 6.08m x 5.27m 19'11" x 17'3" Principal Bedroom

4.72m x 3.83m 15'6" x 12'7" Bedroom 2 4.09m x 3.03m 13'5" x 9'11" Study 3.51m x 2.49m 11'6" x 8'2"

#### Apartment C09 – 2 bedroom

Kitchen/Dining/Living Room 6.08m x 5.27m 19'11" x 17'3" See page 24 for details Principal Bedroom 4.72m x 3.81m 15'6" x 12'6" Bedroom 2

4.09m x 3.03m 13'5" x 9'11"

#### Apartment D08 – 2 bedroom

Kitchen/Dining/Living Room 8.98m x 3.99m 29'5" x 13'1"

Principal Bedroom

4.79m x 2.75m 15'8" x 9'0" Bedroom 2 3.67m x 3.60m 12'0" x 11'10"

#### Apartment D09 – 2 bedroom

Kitchen/Dining/Living Room 5.18m x 5.07m 17'0" x 16'8" Principal Bedroom 4.79m x 2.81m 15'8" x 9'3" Bedroom 2 3.54m x 3.13m 11'7" x 10'3"

#### Apartment D10 – 2 bedroom

Kitchen/Dining/Living Room 4.94m x 4.68m 16'2" x 15'4" Principal Bedroom 3.61m x 3.58m 11'10" x 11'9" Bedroom 2 4.71m x 2.55m 15'5" x 8'4"

Duplex D01 – 2 bedroom (upper) See page 24 for details

Duplex D02 – 2 bedroom (upper) See page 25 for details

Duplex D03 – 2 bedroom (upper) See page 24 for details

Duplex D04 – 2 bedroom (upper) See page 25 for details

Duplex D05 – 2 bedroom (upper)







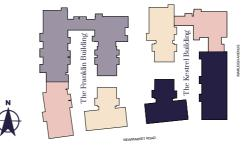
Apartment C11	- 1 bedroo
Kitchen/Dining/L	iving Roon
6.18m x 3.76m	20'3" x <sup>2</sup>
Bedroom	
4.76m x 3.30m	15′7″ x '

Apartment C12 – 1 bedroom	
Kitchen/Dining/Liv	ving Room
6.18m x 3.76m	20'3" x 12'4"
Bedroom	
4.76m x 3.30m	15'7" × 10'10"

One bedroom Apartment Two Bedroom Apartment

W Wardrobe W Proposed Wardrobe Position B Bathroom E/S En-Suite WD Washer/Dryer O MW Oven/Microwave FF Fridge Freezer C/B Cupboard US Utility Store R Riser Cupboard

All floorplans are not to scale. Layouts provide approximate measurements only and are subject to planning. Dimensions, which are taken from the indicated points of measurement, are for guidance only and are not intended to be used for window treatments or items of furniture. Bathroom and kitchen layouts are indicative only and are subject to change. Wardrobe size and position may vary. The information contained within this document does not constitute part of any offer, contract or warranty. Whilst the plans have been prepared with all due care for the convenience of the intending purchaser, the information contained herein is a preliminary guide only.



# The Kestrel Building Second Floor

 m	

< 12'4"

x 10'10"

om m

3.76m x 2.97m 12'4" x 9'9" Apartment C13 – 2 bedroom Kitchen/Dining/Living Room 5.96m x 5.81m 19'6" x 19'1" Principal Bedroom 4.15m x 3.35m 13'7" x 11'0" Bedroom 2

Apartment C10 – 2 bedroom

Kitchen/Dining/Living Room

Principal Bedroom

Bedroom 2

5.96m x 5.81m 19'6" x 19'1"

4.16m x 3.35m 13'8" x 11'0"

3.76m x 2.97m 12'4" x 9'9"

#### Apartment C14 – 2 bedroom

Kitchen/Dining/Living Room 6.08m x 5.27m 19'11" x 17'3" Principal Bedroom 4.72m x 3.81m 15'6" x 12'6" Bedroom 2 4.09m x 3.03m 13'5" x 9'11" Study 3.51m x 2.49m 11'6" x 8'2"

#### Apartment C15 – 2 bedroom

Kitchen/Dining/Living Room 6.08m x 5.27m 19'11" x 17'3" Principal Bedroom 4.72m x 3.81m 15'6" x 12'6" Bedroom 2 4.09m x 3.03m 13'5" x 9'11" Study 3.39m x 1.88m 11'1" x 6'2"

#### Apartment D11 – 2 bedroom

Kitchen/Dining/Living Room 7.11m x 5.19m 23'4" x 17'0' Principal Bedroom 4.86m x 2.75m 15'11" x 9'0" Bedroom 2 3.71m x 3.08m 12'2" x 10'1"

#### Apartment D12 – 2 bedroo

Kitchen/Dining/Living Room 7.11m x 4.40m 23'4" x 14'5" Principal Bedroom 4.86m x 2.75m 15'11" x 9'0" Podroom 2

Bedroom 2	
3.71m x 2.84m	12'2" × 9'4"

#### Apartment D13 – 2 bedroom

Kitchen/Dining/Living Room 7.11m x 4.41m 23'4" x 14'6" Principal Bedroom 3.85m x 3.54m 12'7" x 11'7" Bedroom 2 3.85m x 2.90m 12'7" x 9'6"

#### Apartment D14 – 2 bedroom

Kitchen/Dining/Living Room 6.62m x 4.73m 21'9" x 15'6" Principal Bedroom 5.58m x 2.77m 18'4" x 9'1" Bedroom 2 4.44m x 2.63m 14'7" x 8'7"

#### Apartment D15 – 2 bedroom

Kitchen/Dining/Living Room 5.07m x 4.59m 16'8" x 15'1" Principal Bedroom 4.84m x 2.75m 15'10" x 9'0" Bedroom 2 3.55m x 2.65m 11'8" x 8'8"

#### Apartment D16 – <u>2 bedroom</u>

Kitchen/Dining/Living Room 5.07m x 4.70m 16'8" x 15'5" Principal Bedroom 4.84m x 2.77m 15'10" x 9'1" Bedroom 2

3.69m x 3.65m 12'1" x 12'0"

#### Apartment D17 – 2 bedroom

Kitchen/Dining/Living Room 5.18m x 5.07m 17'0" x 16'8" Principal Bedroom 4.79m x 2.81m 15'8" x 9'3" Bedroom 2 3.54m x 3.13m 11'7" x 10'3"

#### Apartment D18 – 2 bedroom

Kitchen/Dining/Living Room 4.94m x 4.68m 16'2" x 15'4" Principal Bedroom

3.61m x 3.58m 11'10" x 11'9"

Bedroom 2 4.71m x 2.55m 15'5" x 8'4"

Apartment D19	- 2 bedroom
Kitchen/Dining/L	iving Room
7.11m x 5.19m	23'4" x 17'0
Principal Bedroon	n
4.86m x 2.75m	15′11″ x 9′0
Bedroom 2	
3.71m x 3.08m	12'2" x 10'1

#### Apartment D20 – 2 bedroom

Kitchen/Dining/Living Room 7.11m x 4.40m 23'4" x 14'

Principal Bedroom 4.86m x 2.75m 15'11" x 9' Bedroom 2

3.71m x 2.84m 12'2" x 9'4"

#### Apartment D21 – 2 bedroom Kitchen/Dining/Living Room

7.11m x 4.41m 23'4" x 14' Principal Bedroom

3.85m x 3.54m 12'7" x 11' Bedroom 2

3.85m x 2.90m 12'7" x 9'6'

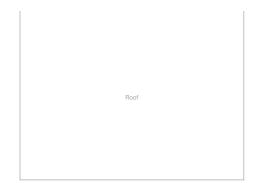
#### Apartment D22 – 2 bedroom Kitchen/Dining/Living Room


6.62m x 4.73m 21'9" x 15'

Principal Bedroom 5.58m x 2.77m 18'4" x 9'1" Bedroom 2

4.44m x 2.63m 14'7" x 8'7"







Princinal Red D26 D2

Kitchen/Dir

One bedroom Apartment
Two Bedroom Apartment

W Wardrobe W Proposed Wardrobe Position B Bathroom E/S En-Suite WD Washer/Dryer O MW Oven/Microwave FF Fridge Freezer C/B Cupboard US Utility Store R Riser Cupboard

All floorplans are not to scale. Layouts provide approximate measurements only and are subject to planning. Dimensions, which are taken from the indicated points of measurement, are for guidance only and are not intended to be used for window treatments or items of furniture. Bathroom and kitchen layouts are indicative only and are subject to change. Wardrobe size and position may vary. The information contained within this document does not constitute part of any offer, contract or warranty. Whilst the plans have been prepared with all due care for the convenience of the intending purchaser, the information contained herein is a preliminary guide only.

# The Kestrel Building Third Floor

	Apartment D23 -	- 2 bedroom
	Kitchen/Dining/L	iving Room
0″	5.07m x 4.59m	16'8" x 15'1"
	Principal Bedroom	n
0″	4.84m x 2.75m	15'10" × 9'0"
	Bedroom 2	
″	3.55m x 2.65m	11'8" x 8'8"
	As astrony of D24	
	Apartment D24 -	
5″	Kitchen/Dining/L 5.07m x 4.70m	16'8" x 15'5"
,		
)″	Principal Bedroon 4.84m x 2.77m	
J		15 IU X9 I
,	Bedroom 2	10/1// 10/0//
	3.69m x 3.65m	IZI XIZU
	Apartment D25 -	- 2 bedroom
	Kitchen/Dining/L	iving Room
6″	5.18m x 5.07m	17'0" x 16'8"
	Principal Bedroom	n
7″	4.79m x 2.81m	15'8" x 9'3"
	Bedroom 2	
,	3.54m x 3.13m	11'7" x 10'3"
	As astrony of DOC	
	Apartment D26 -	
	Kitchen/Dining/L	•
)″		16'2" x 15'4"
,	Principal Bedroom	
,	3.61m x 3.58m	11'10" x 11'9"
	Bedroom 2	

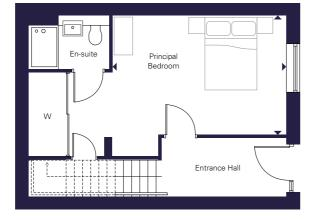
4.71m x 2.55m 15'5" x 8'4"

# The Kestrel Building 2 bedroom duplex – Type l

# First Floor (upper)

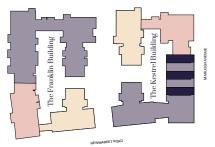


Ground Floor (lower)

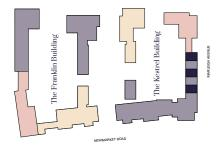


First Floor

÷



Ground Floor



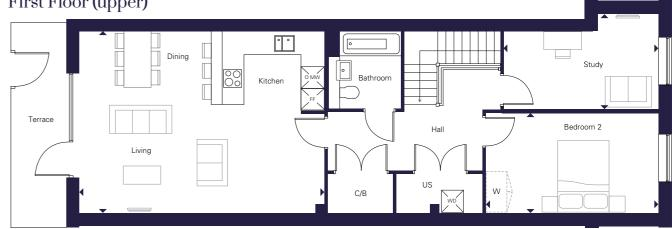
Duplex D01 – 2 b	edroom	Du
Kitchen/Dining/L	iving Room	Kito
6.81m x 4.96m	22'4" x 16'3"	6.8
Principal Bedroon	n	Pri
6.36m x 3.86m	20'10" x 12'8"	6.3
Bedroom 2		Be
4.96m x 3.92m	16'3" x 12'10"	4.9

Duplex D03 – 2 k	pedroom	
Kitchen/Dining/Living Room		
6.81m x 4.96m	22'4" x 16'3"	
Principal Bedroon	n	
6.36m x 3.27m	20'10" × 10'9"	
Bedroom 2		
4.96m x 3.92m	16'3" x 12'10"	

Duplex D05 – 2 bedroom		
Kitchen/Dining/Living Room		
6.81m x 4.96m	22'4" x 16'3"	
Principal Bedroor	n	
6.36m x 3.27m	20'10" × 10'9"	
Bedroom 2		
4.96m x 3.92m	16'3" x 12'10"	

# The Kestrel Building 2 bedroom duplex – Type 2

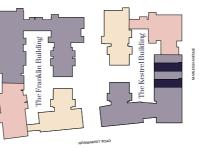
# First Floor (upper)



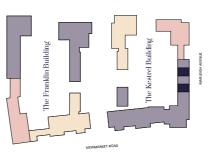
Ground Floor (lower)



First Floor

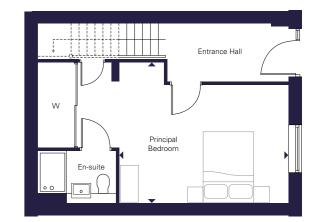


Ground Floor



W Wardrobe W Proposed Wardrobe Position WD Washer/Dryer O MW Oven/Microwave FF Fridge Freezer C/B Cupboard US Utility Store

All floorplans are not to scale. Layouts provide approximate measurements only and are subject to planning. Dimensions, which are taken from the indicated points of measurement, are for guidance only and are not intended to be used for window treatments or items of furniture. Bathroom and kitchen layouts are indicative only and are subject to change. Wardrobe size and position may vary. The information contained within this document does not constitute part of any offer, contract or warranty. Whilst the plans have been prepared with all due care for the convenience of the intending purchaser, the information contained herein is a preliminary guide only.



Duplex D02 – 2 bedroom		Duplex D04 – 2 bedroom	
Kitchen/Dining/Living Room		Kitchen/Dining/Living Room	
6.81m x 5.05m	22'4" x 16'7"	6.81m x 4.90m	22'4" x 16'1"
Principal Bedroon 6.36m x 3.95m	n 20'10" x 12'11"	Principal Bedroon 6.36m x 3.17m	n 20'10" x 10'5"
Bedroom 2 4.79m x 2.77m	15'8" × 9'1"	Bedroom 2 4.79m x 2.65m	15′8″ x 8′8″
Study 4.30m x 2.63m	14'1" x 8'7"	Study 4.30m x 2.75m	14'1" x 9'0"

# Proudly brought to you by

### Hill

Hill is an award-winning housebuilder and one of the leading developers in London and the south east of England, delivering both private for sale and affordable homes.

This family-owned and operated company has grown to establish itself as the UK's second largest privately-owned housebuilder. It has an impressive and diverse portfolio ranging from landmark mixed-use regeneration schemes and inner-city apartments to homes in idyllic rural countryside.

Hill prides itself on putting its customers first and has a dedicated customer journey designed to help buyers at every step of the way to homeownership. Hill was awarded a 5 star status from the Home Builders Federations annual Customer Satisfaction Survey for the past five consecutive years.

Hill has won over 460 industry awards in the past 23 years, including Best Medium Housebuilder at the Housebuilder Awards in 2020 and 2021. Hill also won Best Home, Best Sustainable Development and Best Medium Housebuilder at the WhatHouse? Awards 2021 and has won Housebuilder of the Year twice. In conjunction with Building with Nature, Hill was awarded a 2021 Housing Design Award for its highly sustainable Knights Park development in Eddington, Cambridge.

In 2019, to mark the 20th anniversary and to give back to local communities, Hill Group designed and is donating 200 fully equipped modular homes to homelessness charities as part of a £15 million pledge through its award-winning Foundation 200 social impact initiative.

# Marshall

Marshall is an independent UK company with a diverse portfolio of businesses and a shared commitment to keeping our customers moving forward.

Whether that's supporting global armed forces to deliver mission-critical activities, keeping the UK distribution industry on the road, creating new, sustainable communities where people can live and thrive, or developing the next generations of industry talent – Marleigh is incredibly proud to have been building extraordinary futures since 1909.

Headquartered in Cambridge, Marshall currently employ around 2,000 people across locations in the UK, Northern Europe, North America, and the UAE.

### Follow us on social media for updates @CreatedbyHill



Every care has been taken with the preparation of this brochure. The details and descriptions contained herein are for guidance only and do not constitute a contract, part of a contract, nor a warranty. Whilst every effort has been made to ensure accuracy, this cannot always be guaranteed. Computer generated images and the landscaping may have been enhanced and are therefore representative only. Details correct at the time of going to print.



marleigh-cambridge.co.uk



